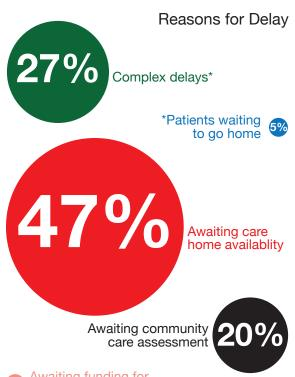
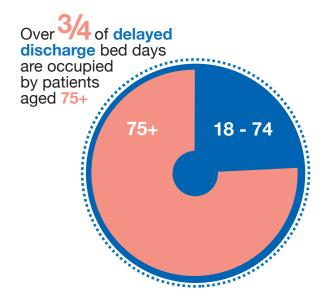
## Delayed Discharges 2015/16 - Main Points

13,306 bed days









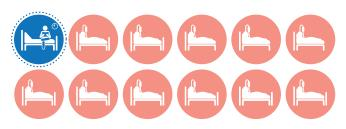


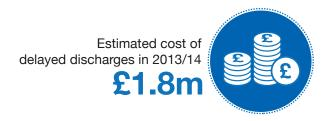
Other (includes patient family-related reasons)

Healthcare arrangements



Z occupied bed days are due to delayed discharges in 2015





Average daily cost:

<sup>\*</sup> Patients waiting to go home: Patients waiting for care arrangements to be put in place in order to go home \*Complex delays: Includes patients delayed due to adults with incapacity legislation Note that due to rounding the percentages do not add up to 100%